

203CNQ SERIES

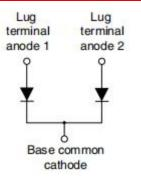
Technical Data Data Sheet N1189, Rev. D



203CNQ080/203CNQ100 SCHOTTKY RECTIFIER



Circuit Diagram



Features

- 175℃ T_J operation
- Center tap module
- High purity, high temperature epoxy encapsulation for
- enhanced mechanical strength and moisture resistance
- Low forward voltage drop
- High frequency operation
- Guard ring for enhanced ruggedness and long term reliability
- Base plate: Nickel plated; Terminals: Nickel plated
- The terminal hardware is supplied with the module.
- The mounting hardware is not supplied. Recommended is the use of 1/4-20 or M6 screws with spring washer.
- This is a Pb Free Device
- All SMC parts are traceable to the wafer lot
- Additional testing can be offered upon request

Applications

- High current switching power supply
- Plating power supply
- Free-Wheeling diodes
- Reverse battery protection
- Converters
- UPS System
- Welding

Maximum Ratings(limiting values, at 25 °C unless otherwise specified)

Characteristics	Symbol	Condition		Max.	Units
Peak Repetitive Reverse Voltage Working Peak Reverse Voltage		-	80	203CNQ080	N
DC Blocking Voltage	V _{RWM} V _R		100	203CNQ100	V
Average Restified Ferward Current	1	50% duty cycle @T _c =121°C,		100(Per Leg)	Α
Average Rectified Forward Current	IF(AV)	rectangular wave form	200(Per Device)		A
Peak One Cycle Non-Repetitive Surge Current (Per Leg)	I _{FSM}	8.3 ms, half Sine pulse	2520		А
Non-Repetitive Avalanche Energy(Peg Leg)	E _{AS}	TJ=25℃,I _{AS} =1A,L=30mH	15		mJ
Repetitive Avalanche Current (Peg Leg)	lar	Current decaying linearly to zero in 1 μ sec Frequency limited by T _J max. V _A =1.5×V _R typical		1	A

• China - Germany - Korea - Singapore - United States •

http://www.smc-diodes.com - sales@ smc-diodes.com •



Technical Data Data Sheet N1189, Rev. D

203CNQ SERIES

RoHS 🛛

Electrical Characteristics:

Characteristics	Symbol	Condition	Тур.	Max.	Units
Forward Voltage Drop(Per Leg)*	V _{F1}	@ 100A, Pulse, T _J = 25 °C @ 200A, Pulse, T _J = 25 °C	0.80 0.88	0.86 1.03	V
	V _{F2}	@ 100A, Pulse, T _J = 125 °C @ 200A, Pulse, T _J = 125 °C	0.70 0.77	0.75 0.84	V
Reverse Current(Per Leg)*	I _{R1}	$@V_R = rated V_{R, T_J} = 25 \circ C$	0.6	3000	uA
	I _{R2}	$@V_R = rated V_{R, T_J} = 125 \circ C$	0.2	40	mA
Junction Capacitance(Per leg)	Ст	@V _R = 5V, T _C = 25 °C f _{SIG} = 1MHz	2670	3000	pF
Voltage Rate of Change	dv/dt	-	-	10,000	V/μs

* Pulse width < 300 µs, duty cycle < 2%

Thermal-Mechanical Specifications:

Characteristics	Symbol	Condition	Specification		Units
Junction Temperature	TJ	-	-55 to +175		°C
Storage Temperature	T _{stg}	-	-55 to +175		°C
Typical Thermal Resistance Junction to Case(Per leg)	$R_{\theta JC}$	DC operation	0.40		°C/W
Typical Thermal Resistance Junction to Case(Per package)	$R_{ ext{ heta}JC}$	DC operation	0.20		°C/W
Typical Thermal Resistance, case to Heat Sink	$R_{ hetacs}$	Mounting surface, smooth and greased	0.08		°C/W
Mounting Torque	ТМ	-	Mounting Torque	3.84(min) 4.80(max)	Nm
			Terminal Torque	2.35(min) 3.43(max)	
Approximate Weight	wt	-	91		g
Case Style	PRM4 Non-Isolated				

• http://www.smc-diodes.com - sales@ smc-diodes.com •

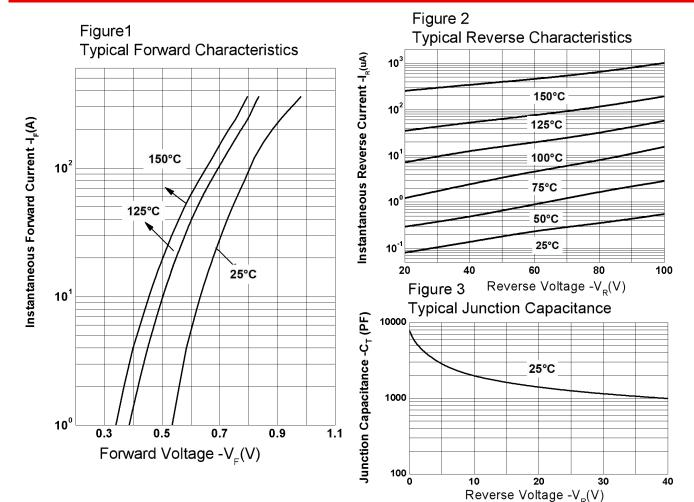
203CNQ SERIES

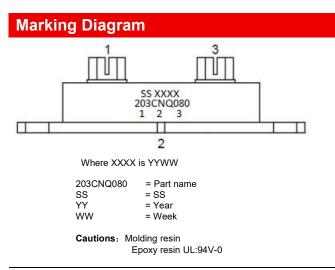


Technical Data Data Sheet N1189, Rev. D



Ratings and Characteristics Curves





Ordering Information

Device	Package	Shipping	
203CNQ SERIES	PRM4(Non- Isolated) (Pb-Free)	9 pcs/box	

- China Germany Korea Singapore United States •
- http://www.smc-diodes.com sales@ smc-diodes.com -

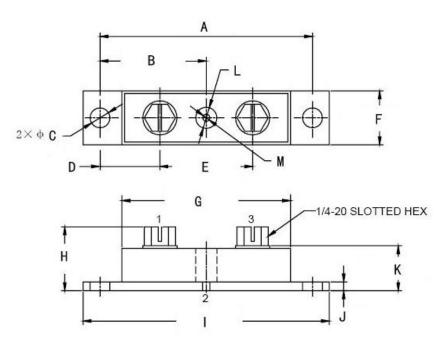


203CNQ SERIES

Technical Data Data Sheet N1189, Rev. D

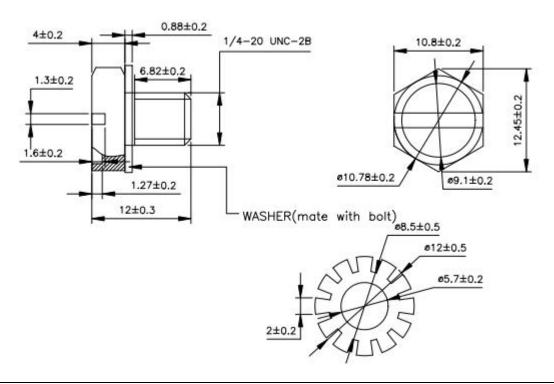


Mechanical Dimensions PRM4 Non-Isolated(Millimeters/Inches)



SYMBOL	Millimeters		Inches		
STINDUL	Min.	Max.	Min.	Max.	
A	78.74	81.28	3.100	3.200	
В	37.47	42.55	1.475	1.675	
С	6.89	7.69	0.271	0.303	
D	19.51	24.59	0.768	0.968	
E	33.02	38.10	1.300	1.500	
F	17.78	20.32	0.700	0.800	
G	60.96	64.77	2.400	2.550	
Н	17.26	23.25	0.680	0.915	
I	90.17	92.71	3.550	3.650	
J	3.02	3.68	0.119	0.145	
K	14.30	16.15	0.563	0.636	
L	9.27	10.79	0.365	0.425	
М	4.37	5.28	0.172	0.208	

1/4-20 screws (Millimeters)



• China - Germany - Korea - Singapore - United States •

http://www.smc-diodes.com - sales@ smc-diodes.com •



Technical Data Data Sheet N1189, Rev. D

203CNQ SERIES



DISCLAIMER:

1- The information given herein, including the specifications and dimensions, is subject to change without prior notice to improve product characteristics. Before ordering, purchasers are advised to contact the SMC Diode Solutions sales department for the latest version of the datasheet(s).

2- In cases where extremely high reliability is required (such as use in nuclear power control, aerospace and aviation, traffic equipment, medical equipment, and safety equipment), safety should be ensured by using semiconductor devices that feature assured safety or by means of users' fail-safe precautions or other arrangement.

3- In no event shall SMC Diode Solutions be liable for any damages that may result from an accident or any other cause during operation of the user's units according to the datasheet(s). SMC Diode Solution assumes no responsibility for any intellectual property claims or any other problems that may result from applications of information, products or circuits described in the datasheets.
 4- In no event shall SMC Diode Solutions be liable for any failure in a semiconductor device or any secondary damage resulting from use

at a value exceeding the absolute maximum rating.

5- No license is granted by the datasheet(s) under any patents or other rights of any third party or SMC Diode Solutions.
6- The datasheet(s) may not be reproduced or duplicated, in any form, in whole or part, without the expressed written permission of SMC Diode Solutions.

7- The products (technologies) described in the datasheet(s) are not to be provided to any party whose purpose in their application will hinder maintenance of international peace and safety nor are they to be applied to that purpose by their direct purchasers or any third party. When exporting these products (technologies), the necessary procedures are to be taken in accordance with related laws and regulations..

http://www.smc-diodes.com - sales@ smc-diodes.com •